Research paper © 2012 IJFANS. All Rights Reserved, UGC CARE Listed (Group -I) Journal Volume 12, Iss 2, 2023

# A COMPARATIVE STUDY OF FLAVONOIDS FROM ONION (ALLIUM CEPA L.) PEELS THROUGH MICROWAVE AS-SISTED EXTRACTION AND CONVENTIONAL METHOD

# Medashisha Khongwir<sup>1</sup>, Dr. Dorcus Masih<sup>2</sup>

<sup>1</sup> Student, Department of Processing and Food Engineering, SHUATS (Sam Higginbottom University of Agriculture Technology and Sciences)

<sup>2</sup> Assistant Professor and Officiating Head, Department of Processing and Food Engineering, SHUATS (Sam Higginbottom University of Agriculture Technology and Sciences)

# Abstract

Onion peels contain bio active compounds which is a magnificent source of phyto chemicals and can be used as a medicinal drugs for curing cancer, obesity, microbial agents and pharmacological drugs. Onion peel can be extracted in different methods and ways which can improved and developed in utilizing waste and likewise, in this research, MAE and conventional method (Soxhlet) is used for extracting flavonoids, phenolic content and antioxidant activity. In conventional method, different time (2hrs, 3 hrs, 4 hrs): temperature (50°, 60°, 70°) combinations were employed and similarly in MAE different time (5 mins, 10 mins, 15 mins): power level (200W, 350 W, 400W) combinations were used. In conventional method, the amount of TFC were found to be the highest in treatment 60° for 3hrs i.e., 20.22 (mg QE/g). Similarly, on the other hand, in MAE method, the amount of TFC were found to be the highest in 200W for 15 mins i.e., 38.65 (mg QE/g). On comparing the methods of extraction, it was found that MAE was better in terms of the amount of TFC. This research emphasis the importance of bio active compounds present in onion peels such as flavonoids using MAE and Soxhlet extraction and their highest efficiency of these two methods was determined. Consequently, instead of discarding onion peel as a waste material polluting the environment with harmful odor, onion peels can be used as salubrious in the medical field and nutritional food which can improve well-being.

## Keywords: Onion Peel, TFC, MAE, Soxhlet Extraction.

# 1. Introduction

Onion peels are a significant source of flavonoids, phenolic content and antioxidant activity and are excellent source of phytochemicals and bioactive compounds. Onion peels a, re considered as a waste material in some cases, causing odor and polluting the environment which includes industrial processing, household or kitchen which generates ample amount of waste. India produces 300-400 kg of onion peels per day and more than 500,000 tones in the European Union each year (**Das and Mandal, 2019**).

Flavonoids belong to a larger group of plant chemicals called polyphenols. They are natural compounds that can be found in plants and are known to have several advantages on human

Research paper © 2012 IJFANS. All Rights Reserved, UGC CARE Listed (Group -I) Journal Volume 12, Iss 2, 2023

health (*Sharma* et al., 2016). Flavonoids have antioxidants properties which helps in repairing damaged cells which are caused by free radicals and several diseases and may help in reducing certain type of cancers, neurodegenerative disorders and heart diseases. Additionally, flavonoids can reduce the pathways of breast cancer and can act as a drug resistance (*Baker* 2022). Flavonoids can be used as a drug since they possess antioxidant properties and therapeutic activities act as antiviral, antibacterial, anti-inflammatory, cardioprotective, anticancer, antidiabetic and other life threatening diseases (*Pal and Jadeja* 2019).

MAE is also known as Microwave assisted extraction and is an extraction technique which is way superior over other methods of extraction process. It is of low cost and provides better processed with a shorter time period, higher extraction rate and consumes less energy consumptions (Ventura *et al.*, 2017). MAE is quick technique to extract since the heat is transmit directly to the solvent (Lopez, 2000). MAE is commonly used as a theoretical method due to its specific heating properties, better outputs and reasonable cost under atmospheric situations (Sham et al., 2020). MAE technique has low solvent requirement, lesser processing time, extraction rates which are higher compared to other methods and also accumulates better product at reasonable cost (Prakash et al., 2014).

Soxhlet extraction is a conventional method commonly used for the extraction of compounds from specific samples which has some attractive supremacy which includes simple properties that requires little training to operate and be extracted more samples than most of the alternatives extraction (**Castro and Capote, 2010**). It is scientifically confirmed that onion peels are rich in flavonoid glycosides (**Das and Mandal, 2019**). Thus, the aim of this study was to examine the impact of process parameters of the microwave assisted extraction and convention method of flavonoids from onion peels.

## 2. MATERIALS AND METHODS

#### **Sample preparation**

For preparing onion peel powder for MAE extraction, onion peels was procured from a local market and restaurants in Prayagraj, India. Onion peels are washed and then dried for preparing its powdered form. After grinding, the powder is sieved using a sieve shaker of 50 mesh sized and packed in a zip locked packaged (LDPE) which has to be sealed so that there is no moisture loss and stored in a refrigerator  $5\pm2^{\circ}$ C for further treatments.

#### **Conventional Method**

In this process the solvent used was Ethanol. The solute and solvent used in the ratio of 50:50 (ethanol+ water). The sample was placed in a thimble. The procedure was performed at  $50^{\circ}$ ,  $60^{\circ}$ , and  $70^{\circ}$  at three different time period of 2 hrs, 3 hrs, and 4 hrs. After this process the extract was cool down and centrifuged at 5000 rpm for 5 minutes and then filtered with Whatman No. 1 filter paper. The solvent used for extraction was removed by a rotary evaporator and the obtained powder was re-solubilized in hexane standardized volume for the spectrophotometer analysis (**Castro and Capote, 2010**).

**Research** paper

© 2012 IJFANS. All Rights Reserved, UGC CARE Listed (Group -I) Journal Volume 12, Iss 2, 2023

Sample	Temperature	Time
T0	50°C	2 hrs
T1	50°C	3 hrs
T2	50°C	4 hrs
T3	60°C	2 hrs
T4	60°C	3 hrs
T5	60°C	4 hrs
T6	70°C	2 hrs
T7	70°C	3 hrs
T8	70°C	4 hrs

#### **Table 1: Formulation table of Conventional Method**

#### **Microwave Assisted Extraction**

LG MC2149BB (Prayagraj, India) was used for extracting TPC and TFC from onion peel. The treatments were performed from 200 W, 350 W and 450W and extraction time (5, 10, 15 min) and methanol concentration (10–100% v/v). After extraction, the extracts were centrifuged at 4000 rpm for 15 mins (model R-8C BL) and the extracts were evaporated using a rotary vacuum evaporator. Furthermore, the extracts are used for analysis for total flavonoids content.

Sample	Watts	Time
T9	200 W	5 mins
T10	200 W	10 mins
T11	200 W	15 mins
T12	300 W	5 mins
T13	300 W	10 mins
T14	300 W	15 mins
T15	450 W	5 mins
T16	450 W	10 mins
T17	450 W	15 mins

#### Table 2: Formulation table of MAE

#### **Determination of Total Flavonoid Content (TFC)**

The determination of total flavonoid content was determined as per the method of **Benitez** *et al.* (2011) with minor modifications. Onion peel extract was taken in quantity of 0.5 mL in test tube from different samples. Methanol (80%, 1.5 mL) was added into each test tube. Further, 0.1 mL aluminium chloride (10%) and 0.1 mL of potassium acetate (1 M) was poured. Distilled water (2.8 mL) was poured and incubated for 30 min at room temperature (25°C). The absorbance was measured at 410 nm via UV–Vis Spectrophotometer REMI (model R-8C BL).

#### **Determination of Flavonoid yield samples**

Research paper © 2012 IJFANS. All Rights Reserved, UGC CARE Listed (Group -I) Journal Volume 12, Iss 2, 2023

The flavonoid yield was calculated using the formula given by Nan et al., 2019 Flavonoid yield (mg/g) =  $\frac{c \times v \times n}{m} \times 4$ 

#### STATISTICAL ANALYSIS

The results were statistically analyzed using the analysis (ANOVA). Two-way ANOVA was used and effect of both treatments and replications on the analyzing parameter was checked.

### **3. Results and Discussions**

#### Conventional Soxhlet extraction of Total Flavonoid Content from onion peel

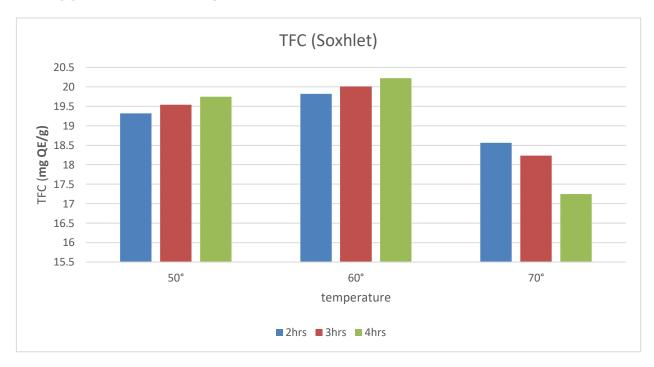
The effect of time and temperature of total flavonoid content on onion peel is presented in Fig.1. The minimum TFC of onion peel through Soxhlet extraction was obtained at low temperature and as temperature increases the TPC rate also increased, but at a certain temperature the TPC rate also decreases as shown in Fig. 1. It was found maximum at 60° for 4 hours that is 20.22 mg QE/g in T5 and followed by T4 at 60°C for 3 hours that is 20.03 mg QE/g minimum at 70° for 4 hours that is 17.95 mg QE/g in T8 and . **Pal and Jadeja (2019)** observed similar results in extraction of TFC from onion peel.

Treatme	<b>T0</b>	<b>T1</b>	<b>T2</b>	<b>T3</b>	<b>T4</b>	T5	<b>T6</b>	<b>T7</b>	<b>T8</b>	Total	Mea
nt											n
R1	19.3	19.5	19.7	19.8	20.0	20.2	18.5	18.2	17.9	173.4	19.27
	2	4	5	2	1	2	6	3	5	0	
R2	19.3	19.5	19.7	19.8	20.0	20.2	18.5	18.2	17.9	173.2	19.25
	1	3	2	1	2	4	3	1	1	8	
R3	19.3	19.5	19.7	19.8	20.0	20.2	18.5	18.2	17.9	173.3	19.26
	3	4	3	1	3	3	4	2	2	5	
Total	57.9	58.6	59.2	59.4	60.0	60.6	55.6	54.6	53.7	520.0	104.0
	6	1	0	4	6	9	3	6	8	3	1
Mean	19.3	19.5	19.7	19.8	20.0	20.2	18.5	18.2	17.9	104.0	
	2	4	3	1	2	3	4	2	3	1	
sd	0.01	0.01	0.02	0.01	0.01	0.01	0.02	0.01	0.02		
C.D	0.2										

 Table 3. Treatment table of Conventional Method

Figure 1: Conventional Soxhlet extraction of Total Flavonoid Content from onion peel

Research paper © 2012 IJFANS. All Rights Reserved, UGC CARE Listed (Group -I) Journal Volume 12, Iss 2, 2023



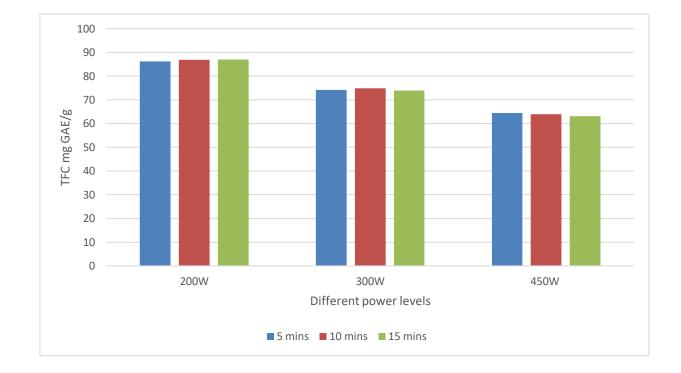
## Microwave assisted extraction of Total Flavonoid from onion peel

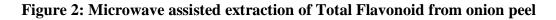
The impact of different microwave power level and time on total flavonoid of onion peel is presented in Fig. The minimum TFC of onion peel through MAE was obtained at low power level and as power level increases the TFC rate also increased, but at high power level the rate also decreases as shown in Fig 4.12. It was found maximum at 200 W for 15 mins that is 38.65 mg GAE/ g in T11, followed by 200 W for 10 mins that is 38.65 mg GAE/g and minimum at 450 W for 15 mins that is 24.01 mg GAE/ g in T8 and. **Das and Mandal (2015)** observed similar results in extraction of TFC from onion peel.

Treatment	<b>T9</b>	T10	T11	T12	T13	T14	T15	T16	T17	Total	Mean
R1	38.2	38.41	38.65	37.1	37.81	36.81	24.32	24.26	24.01	299.57	33.29
R2	38.21	38.42	38.64	37.12	37.81	36.82	24.31	24.25	24.05	299.63	33.29
R3	38.22	38.5	38.63	37.13	37.82	36.84	24.32	24.27	24.02	299.75	33.31
Total	114.63	115.33	115.92	111.35	113.44	110.47	72.95	72.78	72.08	898.95	179.79
Mean	38.21	38.44	38.64	37.12	37.81	36.82	24.32	24.26	24.03	179.79	
sd	0.01	0.05	0.01	0.02	0.01	0.02	0.01	0.01	0.02		
C.D	0.03										

Table 4. Treatment table of Microwave assisted extraction

Research paper © 2012 IJFANS. All Rights Reserved, UGC CARE Listed (Group -I) Journal Volume 12, Iss 2, 2023





# **Determination of Yield**

The yield was calculated by the formula given by Nan et al., 2019. As shown in Table 5 and Table 6, it is clear that MAE method have greater flavonoid yield compared to Conventional method (Soxhlet). MAE is more significant than Soxhlet extraction which enhances the yield of flavonoids depending on their time, temperatures and different power level. From comparable results, it was found that MAE results gave higher values as compared with Soxhlet extraction which is beneficial for extraction time (Maran et al., 2014).

Table 6 : TFC yield by MAE

Treatments	C(mg/ml)	Yield (mg/g)
T0	19.32	23.18
T1	19.54	23.44
T2	19.75	23.7
T3	19.82	23.78
T4	20.01	24.01
T5	20.22	24.26
T6	18.56	22.27

Treatments	C(mg/ml)	Yield (mg/g)
Т9	38.2	45.84
T10	38.41	46.09
T11	38.65	46.38
T12	37.81	45.37
T13	37.1	44.52
T14	36.81	44.1
T15	24.32	29.18
T16	24.26	29.11
T17	24.01	28.81

Research paper © 2012 IJFANS. All Rights Reserved, UGC CARE Listed (Group -I) Journal Volume 12, Iss 2, 2023

T7	18.23	21.87
T8	17.95	21.54

## 4. Conclusion

The above research work showed that microwave assisted extraction results are outmatched with conventional method which total flavonoid content is acceptable at 200 W for 15 mins that is 38.65 mg GAE/ g in T11and for conventional method is acceptable at 60° for 4 hours that is 20.22 mg QE/g in T5. The flavonoids yield shows better results in microwave assisted extraction compared to soxhlet extraction and has higher extraction properties. In conclusion it can be said that onion peels should not be discarded as a waste, but instead it can be used for extraction purpose of flavonoid in the medical field and nutritional food which can improve well-being.

# 5. Acknowledgement

The authors would like to thank Dr. Arpan Sherring, the Dean, Vaugh Institute of Agricultural Engineering and Technology, Sam Higginbottom University of Agriculture, Technology and Sciences for the endless support during our research work.

## References

- Benítez, V.; Mollá, E.; Martin-Cabrejas, M.A.; Aguilera, Y.; Lopéz-Andréu, F.J.; Cools, K.; Terry, L.A.; Esteban, R.M. (2011) Characterization of industrial onion wastes (Allium cepa L.): Dietary fibre and bioactive compounds. Plant Food Hum. Nutr., 66, 48–57
- 2. Baldermann, S.; Ropeter, K.; Köhler, N.; and Fleischmann, P. (2008). Isolation of alltrans lycopene by high-speed counter-current chromatography using a temperature controlled solvent system. Journal of Chromatography A, 1192(1): 191-193
- 3. Chandra Bhushan T. Pal1 and Girirajsinh C. Jadeja (2019) Microwave-assisted deep eutectic solvent extraction of phenolic antioxidants from onion (Allium cepa L.) peel: a Box–Behnken design approach for optimization, J Food Sci Technol)
- Das S, Mandal SC, (2015) Effect of process parameters of microwave assisted extraction on natural product yield from onion peel. Int J Pharm Sci Rev Res;6(8):3260–3275
- Eun Young Jin, Seokwon Lim, Sang oh Kim, Young-Seo Park, Jae Kweon Jang, Myong-Soo Chung, Hoon Park, Kun-Sub Shim and Young Jin Choi. (2011) Optimization of Various Extraction Methods for Quercetin from Onion Skin Using Response Surface Methodology, Food Sci. Biotechnol. 20(6): 1727-1733
- Feridoun Salak, Somayeh Daneshvar, Jalal Abedi and Koji Furukawa, (2013), Adding value to onion (Allium cepa L.) waste by subcritical water treatment, Fuel Processing Technology 112 (2013) 86–92
- 7. Juyeon Park, Joohee Kim and Mi Kyung Kim (2007), Onion flesh and onion peels enhance antioxidants status in aged rats, J Nutri Sci Vitaminol, 53, 21-29.

Research paper © 2012 IJFANS. All Rights Reserved, UGC CARE Listed (Group -I) Journal Volume 12, Iss 2, 2023

- Jan Bedrnícek, Jaromír Kadlec, Ivana Laknerová, Jan Mráz, Eva Samková, Eva Petrášková, Lucie Haso, František Vácha, Vladimír Kron and Pavel Smetana (2020) Onion Peel Powder as an Antioxidant-Rich Material for Sausages Prepared from Mechanically Separated Fish Meat
- Lijun Nan, Jing Huang, Yashan Li, Changwei Cui, Guomei Peng, Boyan Xie, Hong Liu and Ya Liu, (2019) Study on the extraction and antioxidant properties of flavonoids from onion, AIP Conference Proceedings 2079, 020005
- M.Geetha, P.Ponmozhi, M.Saravanakumar, P.Suganyadev (2011), Extraction of anthocyanin and analyzing its antioxidant properties from different onion (Allium cepa) varieties, Int. J. Res. Pharm. Sci., 2(3), 2011, 497-506
- Maran, Prakash., Sivakumar, V., Thirugnanasambandham, K. and Sridhar, R. (2014). Microwave assisted extraction of pectin from waste Citrulluslanatus fruit rinds. Carbohydrate Polymers,101: 786-791.
- 12. M.D. Luque de Castro, F. Priego-Capote, (2010) Soxhlet extraction: Past and present panacea, Journal of Chromatography A, 1217 (2010) 2383–2389
- 13. Mahesh Kumar Samota, corresponding, Madhvi Sharma, Kulwinder Kaur, Sarita, Dinesh Kumar Yadav, Abhay K. Pandey, Yamini Tak, Mandeep Rawat, Julie Thakur, and Heena Rani (2022), Onion anthocyanins: Extraction, stability, bioavailability, dietary effect, and health implications, <u>Front Nutr.</u> 2022; 9: 917617
- 14. Manoj Kumar, Mrunal D. Barbhai, Muzaffar Hasan, Sneh Punia, Sangram Dhumal, Radha, Nadeem Raisf, Deepak Chandran, R. Pandiselvam, Anjineyulu Kothakota, Maharishi Tomarj, Varsha Satankar, Marisennayya Senapathy, T. Anitha, Abhijit Dey, Ali A.S. Sayed, Farouk M. Gadallah, Ryszard Amarowicz and Mohamed Mekhemar, (2022) Onion (Allium cepa L.) peels: A review on bioactive compounds and biomedical activities.
- 15. M. T. Munir, Hamid Kheirkhah, Saeid Baroutian, Siew Young Quek, Brent R. Young (2017), Subcritical Water Extraction of Bioactive Compounds from Waste Onion Skin, Journal of Cleaner Production.
- 16. Piechowiak, T.; Grzelak-Błaszczyk, K.; Bonikowski, R.; Balawejder, M. (2020) Optimization of extraction process of antioxidant compounds from yellow onion skin and their use in functional bread production. LWT Food Sci. Technol.
- 17. Rita Celano, Teresa Docimo, Anna Lisa Piccinelli, Patrizia Gazzerro, Marina Tucci, Rosa Di Sanzo ,Sonia Carabetta ,Luca Campone , Mariateresa Russo, and Luca Rastrelli (2021), Onion Peel: Turning a Food Waste into a Resource, the Potential of Dietary Antioxidants.
- Seon-Young Jeon, Jeong-Hwa Baek, Eun-Jeong Jeong and Yong-Jun Cha, (2012) Optimal Extraction Conditions of Flavonoids from Onion Peels via Response Surface Methodology
- Sara Chadorshabi , Somayeh Hallaj-Nezhadi b, Zahra Ghasempour (2022), Red onion skin active ingredients, extraction and biological properties for functional food applications, Food Chemistry, Volume 386, 30 August, 132737.

Research paper © 2012 IJFANS. All Rights Reserved, UGC CARE Listed (Group -I) Journal Volume 12, Iss 2, 2023

- 20. Sameh F. Abouzid and Gamal M. Elsherbeiny, (2008) Increase in flavonoids content in red onion peel by mechanical shredding.
- 21. Sharma K, Mahato N, Nile SH, Lee ET, Lee YR (2016) Economical and environmentally-friendly approaches for usage of onion (Allium cepa L). Food Funct 7:3354–3369
- 22. Rafeeya Shams, Dorcus Masih, Ghousia Ashraf1, Aamir Hussain Dar, Qurat ul eain Hyder Rizvi (2020), Microwave assisted extraction of pectin from dried hull of faba bean, Journal of Postharvest Technology 2020, 08(1): 13-22
- 23. Narashans Alok Sagar and Sunil Pareek, (2020), Antimicrobial assessment of polyphenolic extracts from onion (Allium cepa L.) skin of fifteen cultivars by sonication-assisted extraction method, Volume 6, Issue 11, November 2020, e05478
- 24. Tourino S, Selga A, Jimenez A, Julia L, Lozano C, Lizarraga D, Cascante M, Torres JL, Procyanidin Fraction from Pine ,(Pinus pinaster) Bark: (2005) Radical Scavenging Power in Solution, Antioxidant Activity in Emulsion, and Antiproliferative Effect in Melanoma cells. J. Agric. Food Chem. 53(12)
- 25. Viera, V.B., Piovesan, N., Rodrigues, J.B., Mello, R. de O., Prestes, R.C., Santos, R.C. V dos., Vaucher, R. de A., Hautrive, T. P. and Kubota, E. H. (2017) Extraction of phenolic compounds and evaluation of the antioxidant and antimicrobial capacity of red onion skin (Allium cepa L.), International Food Research Journal 24(3): 990-999 (June 2017).
- 26. V.Lopez-Avila (2000) EXTRACTION | Microwave-Assisted Extraction, Encyclopedia of Separation Science, Pages 1389-1398.